

Soji Sales Presentation

Soji Introduction video



http://media.haworth.com/asset/102981/Social_Launch_Final.mp4

Content

- Value Proposition
- Statement of Line and Features
- Functions
- Colors and Materials
- Applications
- Certificates

HAWORTH

Value Proposition

Why Soji?

Thoughtful Design and Ergonomics

Built on a foundation of research, knowledge, and expertise, Soji embraces the relationship between the human body and chair to deliver exceptional comfort to just about anybody.

Effortless Support

Soji task chair offers support for a wide range of people, postures, and workstyles. With its host of ergonomic features and smoothly operating adjustments, Soji provides individualized ergonomic control to promote well-being.

Remarkably Efficient

Fit for applications from individual workstations and touchdowns to collaboration and conference rooms, Soji offers more options for organisations that are challenged by the need to support employee well-being while maximizing facility space and budget.

Statement of Line and Features

Soji Statement of Line

Fit for a variety of applications Soji without compromise on Design and Comfort. With its high-quality materials in both fabric and finish Soji makes a comfortable first impression and a durable lasting impression in any workspace.



Soji task chair



Soji task stool

Statement of Line

Arms

Armless

Fixed (+)

Height adjustable (+)

4D (+)

Seating Mechanism (synchronised)

Standard Back Lock Fixed seat

Seat depth adjustment (+)

Seat depth adjustment + Forward tilt (+)

Seat height adjustment

Castors

Hard castor Soft castor



Back

Knitted mesh

Lumbar

Without

Height adjustable lumbar pad (+)

Seat pan

Comfort foam

Base

Plastic

Aluminum (+)

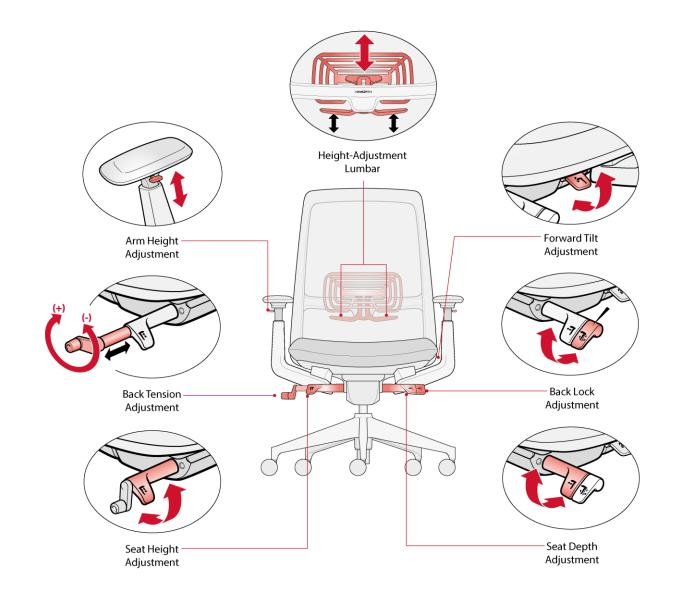
Key Features

- Highly adjustable ergonomic task chair
- Designed for broad population of users
- Synchro mechanism with forward tilt for class leading ergonomics
- Soji knit cutting process avoids up to 14% material waste compared to traditional mesh
- Designed by Arne Dassen and Haworth Design Studio

Functions

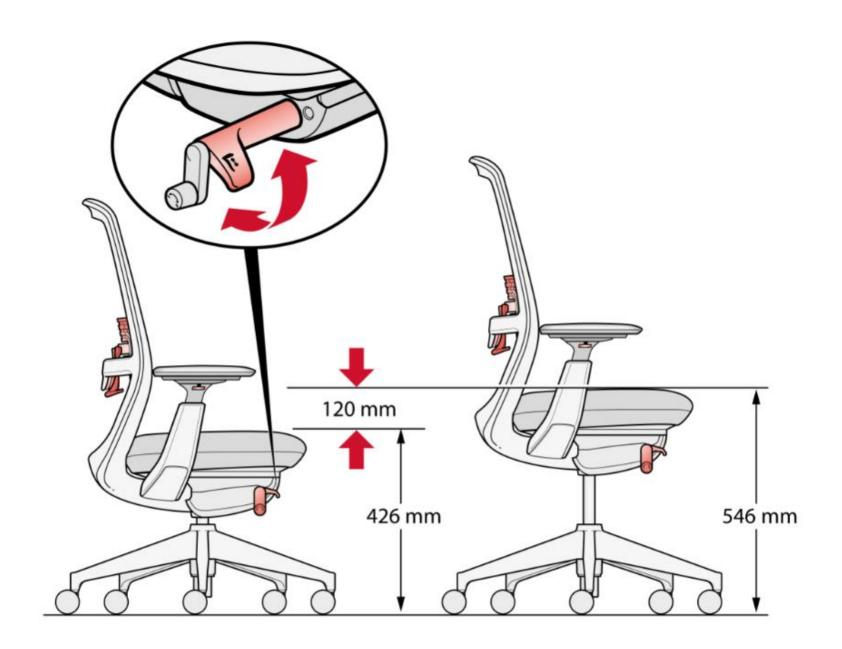
Function Overview

*NOTE: some features are optional and have an extra charge



Seat height adjustment

- Pneumatic seat height adjustment.
- Seat height adjusts 120 mm from 426 mm to 546mm on models with aluminum base.



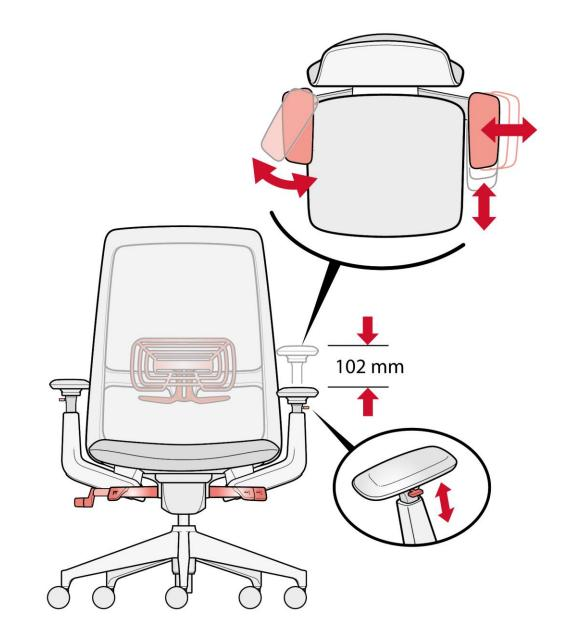
Back tension adjustment

 Regulates the amount of resistance felt when leaning back in the chair and the effort required to recline the chair backwards.



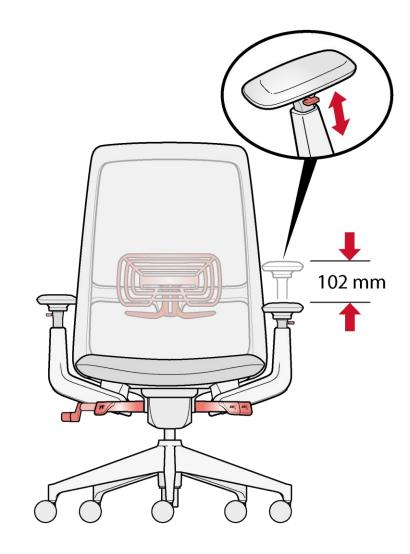
4D Arm adjustment (optional)

- Optional 4D arm adjusts in 4 ways:
- Height adjustment 102mm
- Side-to-side arm cap adjustment range: 76mm [38mm each arm cap]
- Front-to back adjustment range: 89mm
- Pivoting 20° in and 20° out



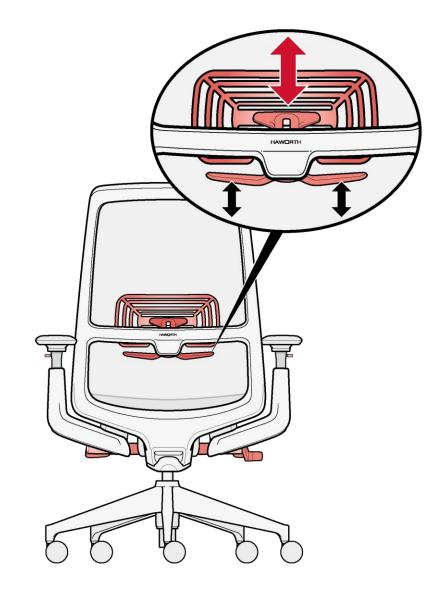
Height adjustable arm (optional)

 Optional height adjustable arms adjust 102 mm vertically.



Lumbar support (optional)

- Optional height adjustable lumbar.
- Range of 89 mm of height adjustment.
- Available in Black or Fog.



Forward tilt (optional)

 Optional forward tilt allows seat pan to move -5,4° downward from the initial position.





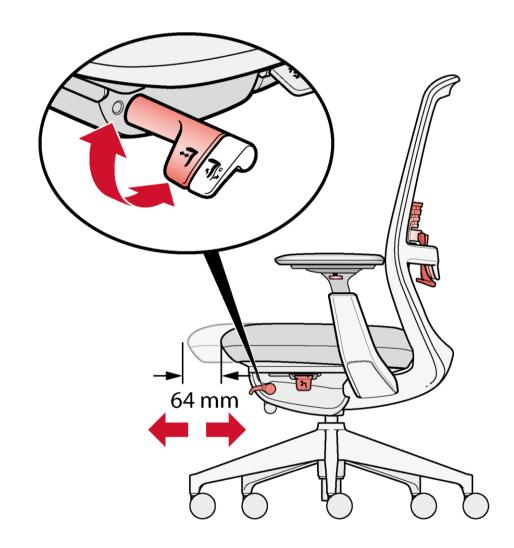
Back Lock

• Single position back lock.



Seat depth adjustment (optional)

• Optional seat depth has 64 mm seat depth range. Fixed seat also available.





Soji Adjustment video



http://media.haworth.com/asset/103299/Soji-Adjustment-Video---F.mp4

Colors and Materials

Aesthetic Options

Frame

Black, Snow (+)

Arm caps

Black, Fog

Arm Uprights

Black, Snow

Mechanism and cover

Black

Castors

Hard Castor Black / Grey Soft Castor Black only



Shrink knit Mesh: Colors see next slide

Height adjustable lumbar support(+)

Black, Fog

Seat pan

Colors see next slide

Base

Plastic: Black, Fog

Aluminum: Metallic Silver,

Matte EU Black,

Polished Aluminum (+)




Colors & Materials Soji Knit Mesh


Available only for Soji task chair



Colors & Materials Finishes



Aluminum Base






Color Details

Plastic frame	Lumbar	Arm caps	Base	Mechanism	Castors
Black	Black	Black	Powder coated aluminum Matte EU 2-tone Grey hard castor for	Black hard castor for carpet	
Snow	Fog	Fog		2-tone Grey hard castor for carpet Black soft castor for hard floor	

Colors & Materials Seat Upholstery



Applications

Assigned workspaces



Collaborative space



Touchdown space



Meeting rooms



Certificates

Certificates

- GreenGuard
- **Greenuard Gold**
- BIFMA Level
- BIFMA x5.1
- **AFRDI**
- **GECA**









Blue Tick **Product** Certification



Thanks